

Master Power Industrial Power Tools







Cooper Power Tools Division has attained ISO 9001 Quality System Certification for seven of our facilities. The driving force behind the implementation of the Quality System is the commitment "to provide our customers with the best value delivered by offering only products and services that meet or exceed their expectations".



Lexington, South Carolina



Dayton, Ohio



Hicksville, Ohio



Springfield, Ohio



Braunschweig, Germany



Westhausen, Germany



Ozoir-la-Ferrière, France

Model Number Index

Model Number Page	Model Number Page	Model Number Page	Model Number Page
5171 40	710009	70422100	MP4200
5173 43	710011	70444800	MP4201
14502 43	710012 17	70488400 43	MP4400-0311
22034 15	710013 17	70493600 12	MP4400-0511
51653 46	710014 17	70494300 12	MP4400-0611
51654 46	710015 17	70497600 43	MP4400-1511
51656 46	710016 17	70497700 43	MP4400-2311
51657 46	710017 17	70497800 43	MP4400-2511
51700 40	710018 17	70497900 43	MP4400-3511
51710 40	710025 17	70498000 43	MP4403-0511
51712 40	710026 17	70498100 43	MP4403-0611
51713 40	710027 17	70498200 43	MP4403-1511
51714 40	710028 17	70498300 43	MP4403-35HL 12
51737 40	710030 17	70498400 43	MP4424 36
51738 40	710031 17	70498600 43	MP4425 15
51741 40	710032 17	70505200 13	MP4430 36
51742 40	710033 17	80046800 43	MP4452 37
51743 40	710034 17	80110000 43	MP4458 36
51744 40	710040 17	80110100 43	MP4470-0912
51745 40	710041 17	80170500 15	MP4472 37
51746 40	710043 17	88004400	MP4542 37
51747 40	710044 17	90013500 43	MP4552 37
51748 40	710045 17	100704300	MP4553 37
51749 40	710051 17	MP1000F-114	MP5161 41
57435 15	718479 40	MP1000F-6	MP5164 41
57436	718480 40	MP1000F-714	MP5168 41
60538 43	718481 40	MP1454-3820	MP5173
60539 43	718482 40	MP1457-5120	MP5174
63593	770501	MP1458-5521	MP5187
63594	800493	MP1463-51	MP5195
479401 43	2028500	MP2265	MP600-5
513156 43	5861600 45	MP2266	MP8000
540395 43	8013100 46	MP2271	MP8001
543011	8620800 28	MP2276	MP8002
543012	9111500 28	MP2294 32	URM1041
543013	9112301 43	MP2295	URM1049-B
543014	9253500	MP2422 28	URM1050-3
543017 13	9253600	MP2426 28	URM105314
543018 13	9253900 41,42	MP2433 29	URM110814
543019 13	9254000	MP2436 29	URM211914
543020 13	9254200 42	MP2437 29	URM2131 14
543021 13	9254300 42	MP2452 26	URM2166-2 14
543022 13	9254500 41,42	MP2453 26	URM700 14
543023 13	9254600 41,42	MP2454 26	
543024 13	70194901 43	MP2464 27	
543025	70414700 28	MP2465 27	
543025 13	70414800 28	MP2465SR27	
543026 13	70414900 28	MP2466 27	
543041 13	70420000 12	MP2474 28	
543042 13	70420100 12	MP2476 28	
543944 43	70420500 12	MP2477 28	
613301	70421900	MP2478 28	
710006 17	70422000	MP4000F-614	

3

Master Power Features	4-5
Tool Warranty & Operation	6-7
Finishing Tools	8-17
Features	8-9
Random Orbital & Orbital Sanders	10-13
Sanders/Polishers	14
Angle & Disc Sanders	15
Vacuums	16-17
Drills	18-21
Features	18-19
Pistol Grip	20-21
Fastening Tools	22-37
Features	22-25
Pistol Grip Screwdrivers – Direct Drive	26
Pistol Grip Screwdrivers - Positive Clutch	27
Pistol Grip & Inline Screwdrivers – Adjustable Clutch	28
Pistol Grip & Inline Screwdrivers – Versa Clutch	29
Impact Wrenches	30-32
Grinding Tools	34-37
Features	34
Pencil Grinders	35
Die Grinders	36-37
Wheel Grinders	37
Cutting & Percussion Tools	38-42
Scaling Hammers & Needle Scalers	39-40
Power Chisel	41
Accessories	42
Tool Accessories	43
Training	44-45
Conversion Tables	46-47
Sales & Service Centers	48
Cooper Power Tools on the Web	IBC

Model Number Index

Great new tools for 2008. Same great value since 1939.



Since our founding in 1939, Master Power has been producing quality air tools for a complete range of industrial applications.

For 2008, that tradition of quality continues.
Some examples of our new line are shown on

the pages that follow. As always, performance, innovative design, ergonomics, special alloys for

critical parts, hand assembly, meticulous quality control – continues to contribute to the Master Power reputation for superbly crafted, durable air tools. A real value leader.

Customer Service - The Real Value

With products of such superior quality, it's no great challenge to make a sale. The real challenge is providing the courteous treatment, prompt delivery and a full inventory of parts that customers expect. This task is accomplished at Master Power by one of the largest service networks in





the industry where "service after the sale" is not just an afterthought.

More than just fast local delivery!



- Your Master Power
 Distributor maintains a constantly replenished warehouse...a single, convenient source of supply that acts as your tool storehouse.
- Your shipping costs are lower because the shipping point is nearby.
- You deal with people who know your industry as well as their own.
- Distributor salesmen are trained in the proper use and application of power tools. They are qualified to help you select the right tool for the job.



- You get quick service, catalog and price information, tools and parts, warranty administration, technical help and so much more.
- You get a lot more than just quality power tools when you buy from your Master Power distributor.





Tool Operation

Warranty

Cooper warrants products and parts sold by it, insofar as they are of its own manufacture, against defects of material and workmanship, under normal use and service in accordance with its written instructions, recommendations, and ratings for installation, operation, maintenance, and service of products, for a period of ONE YEAR FROM THE DATE OF INITIAL USE, BUT IN NO EVENT SHALL THE WARRANTY EXCEED 24 MONTHS FROM DATE OF DELIVERY TO DISTRIBUTOR. Proof of Purchase with shipment date must be furnished by the user to validate the warranty. This warranty applies only to products manufactured by Cooper and specifically excludes products manufactured by others. Products not manufactured by Cooper are warranted only to the extent and in the manner warranted to Cooper by the

manufacturer and then only to the extent Cooper is able to enforce such warranty. Cooper's warranty with respect to products manufactured by it is limited to the repair or replacement, as Cooper may elect, of any defective part regarding which the Distributor has given 5 days written notice from the discovery of such defect. Installation and transportation costs are not included. Cooper shall have the option of requiring the return to it of the defective material, transportation prepaid, for inspection. No allowance will be made for repairs without Cooper's approval. COOPER MAKES NO OTHER WARRANTY OF ANY KIND WHATSOEVER, EXPRESSED OR IMPLIED, AND HEREBY DISCLAIMS ALL WARRANTIES OF MERCHANTABILITY AND FITNESS FOR A PARTICULAR PURPOSE.

Lubrication Products

Cooper Power Tools' products are classified as non-hazardous manufactured items, defined in the OSHA 1910.1200 Hazard Communication Standard as "Articles". These products, under conditions of normal use, do not release or cause exposure to a hazardous chemical.

Under normal conditions of use, lubrication products sold separately for or used within these tools should not cause an exposure hazard. Refer to the Material Safety Data Sheet (M.S.D.S.) for Safety and Disposal Information. M.S.D.S. sheets are available upon request from Cooper Power Tools or on our website at **www.cooperpowertools.com**.

Cooper is also aware of, and complies with, the provisions of section 611 amendments to the Clean Air Act of 1990. No

ozone depleting chemicals have been used in the manufacture of our products.

If you resell or distribute these products, you have the responsibility for ensuring that the Material Safety Data Sheets are provided to the purchaser.

Proper lubrication is essential to the economical operation of pneumatic and electric tools. Cooper Power Tools products perform better and their life is extended by using the recommended lubricants. All lubricants that are listed in the accessory section of this catalog have undergone extensive testing and are recommended for use with Cooper Power Tools products.

Fastener Selection

The suggested fasteners listed in this catalog are determined by matching a tool's maximum rated load to Society of Automotive Engineers (SAE) Grade 5 and International Organization of Standardization (ISO) Grade 9.8 fasteners. The torque capabilities for SAE Grade 5 fasteners are from SAE Manual, SAE J429 (Mechanical and Material Requirement for Externally Threaded Fasteners). The torque capabilities for ISO Grade 9.8 fasteners are from ISO 898-1 (Mechanical Properties of Fasteners). All values selected are based on lubricated fasteners.

The suggested fasteners listed in this catalog are advisory only, and Cooper Power Tools recommends that you further consult other technical references before final tool selection. Reliance on the accuracy of this catalog data for any purpose by anyone is at the sole risk of that person. Cooper Power Tools is not responsible for any loss, claim, or damage arising from improper tool selection.

The torque values listed under the headings "TORQUE" are tested on an ISO 5393 soft joint rate test fixture unless otherwise stated by a special note.



WARNING

The signal word "WARNING" indicates a potentially hazardous situation which, if not avoided, may result in minor or moderate injury; and, identifies safe work practices in this operating instruction. Observe these notes and proceed with special care in these cases. Pass all safety instructions on to other users. In addition to these instructions, the general local safety and accident prevention rules must be observed.



CAUTION

The signal word "CAUTION" indentifies all situations meriting special attention to ensure that guidelines, rules, hints and the correct work procedures are observed; and, to prevent damage to and destruction of the machine and/or parts.

Operational Instructions

- These Cooper Power Tools portable and mountable tools are air powered. ALWAYS USE CAUTION WHEN USING POWER TOOLS FOR PERSONAL SAFETY.
- General Industry Safety & Health Regulations, part 1910, OSHA 2206, available from Superintendent of Documents; Government Printing Office; Washington, DC 20402
- Safety Code for Portable Air Tools ANSI B1861 available from American National Standards Institute, Inc.; 1430 Broadway; New York, NY 10018
- State and local regulations.
- Use only genuine Cooper Power Tools replacements parts.

6





WARNING

Before mounting any abrasive wheel, buffing wheel, wire brush, saw blade, flap wheel or other product, after all tool repairs and whenever a tool is issued for use, the RPM shall be checked with a tachometer to insure that its actual speed does not exceed rated speed. GOVERNED TOOLS IN USE ON THE JOB SHALL BE CHECKED AT LEAST ONCE EVERY TWENTY HOURS OF USE, OR ONCE WEEKLY, WHICHEVER IS MORE FREQUENT. Tachometers must be checked

and calibrated on a regular basis according to the manufacturer's recommendations.



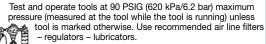
WARNING



Tools shall be used for purposes intended in their design. Refer to product catalog.

Modification of the tool, or use of non specified accessories, may result in serious injury.





Always remove the air supply hose before working on the tool or changing accessories



WARNING



Immediately shut off the tool if unusual sound or vibration is detected. Remove and inspect the wheel and check the tool speed



Use of over-speeding grinder or unbalanced wheels may result in serious injury.



WARNING



Each type of wheel, wire brush, saw blade, flap wheel and other product, has specific mounting procedures and regulations concerning spindles, flanges, blotters, collets, etc., which shall be used. Wheels must mount on tool's spindle freely but not loosely. Spindle nuts must be tightened so as not to crack the wheel with too much force. Nuts must have all thread engagement.





Regularly inspect all wheels, etc., and discard cracked, chipped or otherwise damaged units. Redress out-of-balance wheels SEE REGULATIONS.



WARNIN

Select proper guards for the application and mount securely and properly. Always mount guards so that abrasive debris, sparks, etc., are deflected away from the operator

Safety guards shall be in good condition. Any guard which has been subjected to a wheel failure shall be discarded and replaced.





WARNING



Speed rating of abrasive wheel, buffing wheel, wire brush, saw blade, flap wheel, or other products used, must equal or exceed speed rating

Exceeding the speed of accessories may cause failure of these products and serious operator injury.

Wheels must clearly show the rated speed for its use, or must be discarded and not used.







WARNING



Wear impact resistant goggles or face shield at all times the tool is in operation. Other protective clothing shall be worn, if necessary, for spark protection deflection. SEE REGULATIONS.



WARNING



High sound levels can cause permanent hearing loss. use hearing protection as recommended by your employer or OSHA. See 29CFR Part 1910.



WARNING



Employ a safety program to provide inspection and maintenance of all phases of tool operation and air supply equipment in accordance with "Safety Code for Portable Air Tools," ANSI

Make sure that all repairs are by trained personnel only and that these safety instructions are understood by the user.





When mounting any grinding wheel, the tool shall be run at operating speed with the safety guard in place, in a protected area such as under a work bench, for at least one minute. A damaged wheel should fail within that time.

Any suspect wheel of unknown origin shall not be used and must be properly disposed.



The solution for finishing it right.

Master Power offers one of the most complete range of pneumatic equipment for rubbing, sanding and polishing in the world today. Master Power products are in demand by craftsmen and professionals in a wide variety of industries throughout the world. If you are working with wood, composites, solid surface, metal or stone, Master Power has a product that will provide a cost effective finish to your exacting standards.

Major Product Improvements

Significant improvements have been made across the complete range of Master Power products to assure you, our customer, of our continued commitment to enhance your productivity. Just a few of the improvements that will benefit you and make your work

more pleasurable: Less Vibration . . . Quieter Running . . . More Power . . . Ease of Repair . . . Reduction in Parts Inventory.


When you want the best, ask for Master Power! Available from your Industrial Distributor.













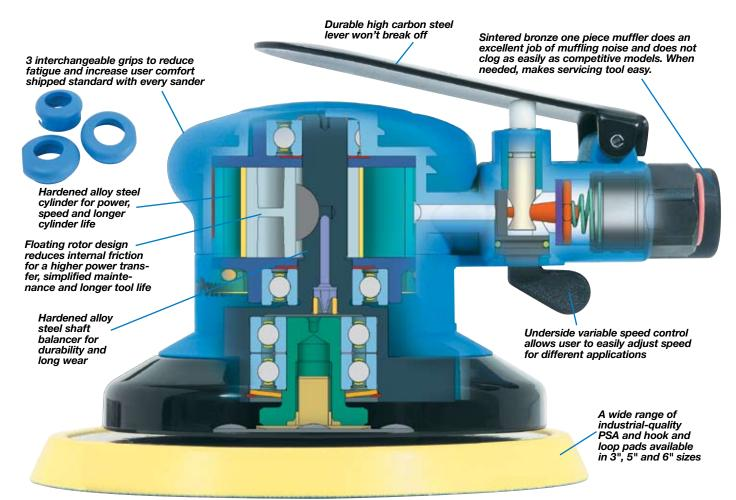


MP4400 Series Random Orbital Sanders

- New improved air shield shaft balancer for longer bearing life.
- The low profile gives the operator more sanding control and greater comfort.
- Consumes less air than comparable tools—ideal for small shops with smaller compressors, yet can run economically in large industrial plants.
- Light weight & low vibration are benefits attributed to the use of high-strength polymer materials. All the qualities of metal without the weight!
- 3/16" orbit pattern for fine finishing or 3/32" orbit pattern for superb finishing.
- Levers allow users to visually see difference between 3/16" & 3/32" tools.







10



MP4400 & MP4403 Series Random Orbital Sanders

Model	Model Number		Free Speed	We	eight	He	eight	Length				
3/16"	3/32"	Pad Size	RPM lbs.		kg	in.	mm	in.	mm			
12,000 RPM – Non Vacuum												
MP4400-03		3.5	12,000	1.56	0.71	3.33	84.58	5.11	129.79			
MP4400-05 [†]	MP4403-05 [†]	5.0	12,000	1.62	0.73	3.33	84.58	5.48	139.19			
MP4400-06 [†]	MP4403-06	6.0	12,000	1.68	0.76	3.33	84.58	5.48	139.19			
12,000 RPM - 0	12,000 RPM - Central Vacuum with Shroud											
MP4400-35	MP4403-35HL	5.0	12,000	1.66	0.75	3.33	84.58	7.06	179.32			
12,000 RPM - 0	Central Vacuum	with Skirt										
MP4400-15	MP4403-15	5.0	12,000	1.73	0.78	3.33	84.58	7.75	196.75			
12,000 RPM – Self Generated Vacuum, Floor Bag, Hose & Skirt												
MP4400-23		3.5	12,000	1.60	0.73	3.33	84.58	7.99	202.95			
MP4400-25		5.0	12,000	1.73	0.78	3.33	84.58	8.33	211.58			

General Air Inlet 1/4" NPT Min. Hose Size: 3/8"

Tool performance rated at 90 psi (620 kPa) air pressure. All threads are 5/16"-24

Maximum SCFM: 17

Standard Equipment:
Operating instructions & parts manual
3/8" low profile, medium density premium urethane back-up pad
Interchangeable grips (3): 70421900 – 2 1/2"
70422000 – 2 3/4"
70429100 – 3"

Optional Equipment: Vac Hose 100704300 Spare Parts Kit 88004400 Rotor & Vane Kit 70444800

† Hook and Loop model available









MP4470 Series Orbital Sanders

- Lightest weight full size orbital sander in the world.
- Consumes less air than comparable toolsideal for small shops with smaller compressors, yet can run economically in large industrial plants.
- Light weight & low vibration are benefits attributed to the use of high-strength polymer materials. All the qualities of metal without the weight.
- Patent pending pad suspension system that produces unmatched performance.
- 3/16" orbit pattern for fine finishing.
- 3 interchangeable grips (shipped standard with each tool) means less fatigue and greater user comfort no matter what the hand size.









MP4470 Series 3/16" Orbital Sanders

Model Number - 3/16" Clip	Abrasive	Free Speed	Weight		Height		Length		Width	
Model Number - 3/16 Clip	Size	ОРМ	lbs.	kg	in.	mm	in.	mm	in.	mm
10,000 OPM24 hp (179 W) -	Non Vacuum									
MP4470-09	3 2/3" x 9"	10,000	2.28	1.03	3.94	100.01	6.88	174.63	3.53	89.69

General: Air Inlet 1/4" NPT

Min. Hose Size: 3/8"

Tool performance rated at 90 psi (620 kPa) air pressure. Maximum SCFM: 16.3

Standard Equipment:

Operating instructions & parts manual 3/8" low profile, medium density premium urethane back-up pad

Interchangeable grips (3): 70421900 – 2 1/2" 70422000 – 2 3/4"

70422100 - 3"

Optional Equipment: Vac Hose 100704300

Spare Parts Kit 70494300 Rotor & Vane Kit 70493600

Service Repair Tools

Not supplied with tool.



Lock Ring and Spindle Puller MP4400 & MP4403 Series MP4470 Series







Sander Motor Removal

† Quotation required.

70420000

70505200



Backup Pads For Random Orbital Sanders

Low Profile Backup Pads for Random Orbital Sanders

A thinner, harder pad generally recommended for aggressive sanding and leveling of flat surfaces.

Diameter	Thickness	PSA	Pads	Hook & Loop Pads		
Diameter	HIICKHESS	Non-Vacuum	Vacuum	Non-Vacuum	Vacuum	
3-1/2"	3/8"	543025	543025	543026	543026	
5"	3/8"	543017	543018	543019	543020	
6"	3/8"	543021	543022	543023	543024	







543017

Tapered Edge Backup Pads for Random Orbital Sanders

A thicker, softer pad generally recommended for contour sanding and feather edging.

Diameter	Thickness	PSA Pads Non-Vacuum
5"	3/4"	543041
6"	3/4"	543042



Backup Pads for Orbital Sanders

PSA adhesion to tool eliminates the need for any tools when changing pads. Pad remains flat throughout full orbit at any speed.

	Diameter	Thislesses	PSA	Pads	Hook & Loop Pads		
		Thickness	Non-Vacuum	Vacuum	Non-Vacuum	Vacuum	
	3-2/3"x7"	3/8"	543011	543013	543012	543014†	



All Pads Are Not Created Equal

The backing pad is a very important interface between the tool and your work. A quality pad performs three main functions. First, it provides a flexible, yet flat surface to mount the abrasive to the tool. Second, a quality pad has a controlled weight and mass that balances with your tool and allows the tool to operate with minimum vibration. Third, a quality pad will be long lasting. The difference between quality pads and other pads can be seen in their components and construction.

Our quality pads have:

1 A specially designed, environmentally friendly, molded polyurethane foam, that dampens vibration to prevent your tool from bouncing, yet is flexible and tough enough to withstand the rigorous operation of dualaction random orbit sanders. A permanent bond between the polyurethane and other components of the pad eliminates separation problems.

2 A rugged thermoset fiberglass epoxy backing, that withstands the abuse of heat, flexing and impact, to keep the pad running flat and true for a long time. Aluminum backings bend from impact and lose their flatness, while heat and flexing cause molded plastic backings to warp, distorting the face of the pad. A pad that is not flat causes vibration which fatigues the user and prevents creating a professional finish.

3 Full 1/2" diameter vacuum holes that match standard paper and allow maximum performance of your tools' vacuum system.

4 A durable welded and plated stud assembly on random orbital pads. Welding assures a permanent alignment between the pad and the tool. Plating assures easy pad removal by preventing corrosion.

5 A stud assembly that is rigidly attached to the backing with four rivets on random orbital pads. Stud assemblies that are molded in place can loosen and strip, causing poor

performance and difficulties when removing the pad from the tool. A large, flat,

raised steel washer with a four rivet attachment forms an ideal distributor of stress. This assures perfect alignment with all tools,

and allows the pad to remain in service for a long time.

6 An embossed vinvl facing or hook facing that is intimately molded with the polyurethane to create a permanent durable and flat surface. Embossed vinyl facings offer

maximum adhesion with PSA style paper while operating the tool, yet allow quick and easy replacement. Quality hook facings also offer secure adhesion yet quick and easy removal.

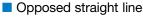
7 Strict tolerance on weight, balance, roundness, and flatness. A pad that is not the correct weight, out of round, out of balance, or uneven causes vibrations which fatigue the user and prevents creating a professional finish. Strict tolerances assure you that

[†] Quotation required.

MP600 Series Sanders/Polishers

- 1200 SPM
- Rugged, powerful machine for rubbing, sanding and polishing large flat surfaces
- Pads driven by horizontally opposed pistons: Minimized operator fatigue
- More power: To handle all top coat rubbing, finishing operations faster and easier
- Precision machined slide assembly: Smoother more consistent finish
- Opposed straight line
- Wet or dry applications





Wet or dry rubbing, sanding or polishing

Double padding provides fast, superb finishes


Pads powered by horizontally opposed inline pistons

Large abrasive area: 70 square inches

Compact and smooth running

Beautifully finished with precision machined slide assembly





MP600-5

Model Number	Red Time	Stroke (inc.)	Speed	Paper Capacity	Weight	
Model Number	Pad Type	Stroke (ins.)	SPM	Sheets	lbs.	kg
MP600 Series:						
1/3 Sheet Capacity						
MP600-5	Soft Tubular Rubber	1-1/2"	1200	4-8	30	13.61
MP1000 & MP 4000 Series:						
Tool without Shoes						
MP1000F-1	None	7/16"	3700	4-8	7.5	3.40
1/4 Sheet Capacity						
MP1000F-7	Soft Mattress	7/16"	3700	4-8	7.5	3.40
1/3 Sheet Capacity						
MP1000F-6	Soft Tubular Rubber	7/16"	3700	4-8	7.5	3.40
MP4000F-6	Soft Tubular Rubber	3/4"	3100	4-8	9.0	4.08
General: Air Inlet 1/8" NPT Use 1/4" (6.4 mm) I.D. hose. All tools performance rated @ 75psi (517 kPa) air pressure.	Equipment: Shoes & Pads 1/4 Sheet Shoe Assembly: URM1041 (complete with sandpaper clamps Pad Assembly: URM1053 Pad Assembly: URM1108 Pad Assembly: URM1049-B Pad Assembly: URM1050-3	s) 1/2" Felt 3/4" Felt Soft Mattress Soft Tubular Rubber	1/3 Sheet Shoe Assembly: UI Pad Assembly: UR Pad Assembly: UR Pad Assembly: UR	M2131 1/2" Felt		mps) 3-2/3"x9" 3-2/3"x9-3/4" 3-2/3"x9"

14





Random Orbital Sander

- 9,500 OPM
- Precise feathering throttle produces a better finish
- Built in air regulator for maximum operator control
- Lightweight yet durable composite handle
- Removable handle for right or left hand operation





Heavy Duty High Speed Disc Sander

- Ideal for feather edging, light sanding and rust removal
- Designed to sand contours and hard to reach areas
- Variable speed regulator for on-the-job adjustment
- Ergonomic grip for operator comfort
- Lower dBA and lighter than competitive models



Model	Free Soeed	Disc	Length		Weight		Hose Size		Air Consumption	Air Inlet	
Number	ОРМ	Capacity	in.	mm	lbs.	kg	in.	mm	CFM	NPT	
Orbital/Random Orbital											
MP4425	9,500	6"	8	203	2.9	1.3	1/4	6.4	20	1/4"	
Disk	Disk										
MP6151	14,000	5"	6 5/16	160	2.1	.95	3/8	10	22	1/4"	

General:

Air Inlet 1/4" NPT Use 3/8" (9.52 mm) I.D. hose MP4425 Use 1/4" (6.4 mm) I.D. hose MP6151 All tools performance rated @ 90psi (620 kPa) air pressure.

Standard Equipment:

Owners Manual Parts Sheet MP4425: 543021 6" PSA pad

Optional Accessories:

60° H&L pad for model MP4425 - No. 543023 60538 Master Guard oil (4 oz.) 60539 Master Guard oil (1 qt.) 63593 8' Hose whip 22034 Hose line oiler

Vacuums Air Vacs



MP8000, MP8001 & MP8002 Series Air Vacuums

- Moves water fast. Powerful motor delivers 116" water lift, 110 SCFM flow, and 60 gpm water pick-up capacity
- Low noise

- Increased power and efficiency from venturi system
- Overflow valve standard with all units
- Fine material filtering, down to 5 micron.
- Safe because it uses no electricity. Pick-up wet or dry and in other hazardous conditions*
- Cast aluminum epoxy coated heads for maximum corrosion resistance
- Recommended air supply hose size 1/2"I.D.



*CAUTION: VACUUM MUST BE GROUNDED AND CONDUCTIVE HOSE USED TO CONTROL STATIC ELECTRICITY.

Model Number	Description	Pick-up Hose	Water Lift	Flow SCFM	Weight lbs.	C.F.M @ 90 PSIG	Air Inlet	Standard Equipment
MP8000	6 Gallon Wet/Dry Air Vac	1 1/2"	116"	110	19.3	5.5	3/8"	10' x 1 1/2" Vinyl hose #710040 Two Stage filter cartridge #718460
MP8001	20 Gallon Wet/Dry Air Vac	1 1/2"	116"	110	39.5	5.5	3/8"	10' x 1 1/2" vinyl hose #710040 Two Stage filter cartridge #718461 Extra Heavy Duty 3 Wheel Dolly
MP8002	55 Gallon Wet/Dry Air Vac (Tank not included)	1 1/2"	116"	110	18.5	5.5	3/8"	10' x 1 1/2" vinyl hose #710040 Two Stage filter cartridge #718462

Note: Foam Muffler 80098300 used on all vacuums to reduce noise.



No. 710006 floor tool with brush, non metallic



No. 710017 overhead pipe cleaning tool (for pipes over 6" dia.)



No. 710032 aluminum extension, 54"

No. 710033 one piece double bend aluminum extension

No. 710034 Floor wand 2 piece 54" metal



No. 710009 floor tool, metal with brush



No. 710018 overhead pipe cleaning tool (for pipes 4-6" dia.)

No. 710025 non metallic

bulk pickup nozzle



No. 710040 10' x 1 1/2" vinyl hose No. 710041 15' x 1 1/2" vinyl hose No. 710043 25' x 1 1/2" vinyl hose



No. 710011 floor tool, metal



No. 710026 aluminum dust brush



No. 710044 conductive static hose with cuff 10' x 1 1/2" No. 710045 conductive static hose with cuff 20" x 1 1/2"



No. 710012 squeegee tool, plastic



No. 710027 aluminum crevice tool



No. 800992 coupling for 20' conductive hose



No. 710013 12" floor tool

No. 710014 11" crevice, plastic

No. 710015 18" bulk pickup nozzle, aluminum



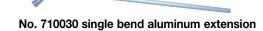
No. 710028 dust brush, plastic



No. 710051 crevice tool



No. 710016 6" Nozzle





No. 710031 one piece wand, double bend



Master Power air drills. Built to perform...designed to last.





Adaptability

Throttle Options – Two-stage
Unitized Valve Throttle.
This 2-speed throttle
allows the operator to
locate and start the drill
accurately at slow speed and pre-

vent damage to the

workpiece. Full speed is achieved with full pressure on the throttle. (Provided on most pistol grip models.)

Versatility – Master Power drills are easily converted to direct drive screwdrivers with slip chucks.

Handleability

Quiet operating – Another application of ergonomics to Master Power drills, is design which limits tool noise to within standards.

Two Exhaust Systems – Drill motors have either 360° rotatable or rear exhaust. Rear Exhaust models are designed to vent exhaust harmlessly and quietly away from the work area, while 360° rotatable side vented exhaust models allow the operator to deflect the exhaust to the most advantageous direction.







MP1454-38

- Nominal Motor Power 0.3 hp / 0.22 kW
- Ergonomic design with comfort grip
- Small size ideal for tight access areas; handle is almost 90° to the spindle
- Variable speed trigger
- Handle exhaust
- Only 1.5 lbs.



MP1457-51

- Nominal Motor Power 1 hp / 0.745 kW
- Non-Reversible
- Double row ball bearings on output spindle for excellent alignment and true running bits
- Parts interchangeable with Master Power screwdrivers
- Steel front end for industrial applications
- 2 step throttle for easy starts
- Built-in no-clog mufflers for quiet operation
- Hardened and ground precision parts for extended service life



Model Number	Free Speed	Hp.	Chuck Capacity	Le	ngth	Wei	ght	Spindle	e Offset	Air Consumption	Air
model Hamber	RPM		Chaok Supusity	in.	mm	lbs.	kg	in.	mm	CFM	Inlet
MP1454-38	3000	.30	1/4"	5.5	139.7	1.5	.68	_	_	12	1/4"
MP1457-51	2800	1.0	3/8"	7.5	191.0	1.9	.85	.84	20.6	25	1/4"

General:

20

Air Inlet: 1/4" NPT – Use 1/4" (6.4 mm) I.D. hose
All tools performance rated @ 90psi (620 kPa) air pressure

Standard Equipment: Chuck and Key Owners Manual Parts Sheet





MP1463-51

- Nominal Motor Power 1 hp / 0.745 kW
- Reversible
- Ball bearings on output spindle for excellent alignment and true running bits
- Parts interchangeable with Master Power screwdrivers
- Steel front end for industrial applications
- 2 step throttle for easy starts
- Built-in no-clog mufflers for quiet operation
- Hardened and ground precision parts for extended service life

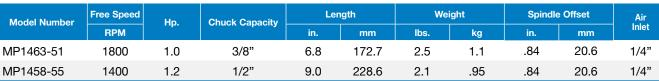






- Nominal Motor Power 1.2 hp / 0.894 kW
- Non-reversible
- Ball bearings on output spindle for excellent alignment and true running bits
- Parts interchangeable with Master Power screwdrivers
- Steel front end for industrial applications
- 2 step throttle for easy starts
- Built-in no-clog mufflers for quiet operation
- Hardened and ground precision parts for extended service life





General:

Air Inlet: 1/4" NPT - Use 1/4" (6.4 mm) I.D. hose

All tools performance rated @ 90psi (620 kPa) air pressure

Standard Equipment: Chuck and Key Owners Manual Parts Sheet



Master Power Fastening Tools... A Complete Line To Help Keep Production Schedules Tight.

Productivity

Powerful High Torque Output – Master Power Fastening tools are designed to provide slightly more torque (with throttle wide open) than will be required for the largest fastener on which the tool will be used. Variations of torque can be controlled by the addition of a clutch, use of less air pressure, or using a different RPM tool.

Integral Quick Change Chuck – Many Master Power pneumatic screwdrivers are equipped with quick change bit adapters, or 'slip bit adapters', to allow quick change and positive retention of 1/4" hex bits, bit and finder combinations, insert bit holders, socket adapters and many other accessories.

Reversibility

Reverse
action is
standard
on all Master Power
screwdrivers and nutrunners. The
reversibility feature enables the
operator to remove rusted, crossthreaded or extra-tight fasteners to
make assembly adjustments.

MP2453

Durability

Rugged Construction/Ergonomics –
The science of human engneering is integrity

in the design of every Master Power Air Tool to provide maximum control and ease of handling for the operator. The weight and shape

of a particular tool are determined by the selection of the proper motor for the tool's duty rating. Many housings are shaped to fit hand contours while providing a lightweight, yet rugged and "functional jacket."

Other tools have rugged, functional handles which make the tools easily maneuverable and allow pressure to be applied in critical operations. Each housing is built to withstand abusive









use and provide years of maintenance-free service.

Heavy-Duty Spiral
Bevel Gears – Used in Master Power angle head tools are made of durable, extra-strong materials to provide smooth, efficient power transmission and long trouble-free service.

Planetary Gearing

- To provide maximum service life, Master Power's wide selection of planetary gearing is made from extra strong, specially heat treated materials. Gears are carefully engineered and precision cut to special form. They achieve maximum strength, carry high speed and transmit power in a small space. The entire planetary system is amply supported on precision bearings and can be externallly lubricated.

Handleability

Push-To-Start – A standard with torque control tools and available with most clutch models; a real time and air savings feature.

Tool speed and torque requirements

The function of torque in a fastening tool is to provide tension in a bolt or screw . . . proper torque is a means of arriving at desired bolt or screw tension. On fastening tools, torque accuracy can be controlled by the kind of clutch used, or by motor RPM. With Master Power Alr Tools, increased torque con-

trol can generally be obtained by (in order of increased control): a positive clutch, an adjustable clutch, a torque control clutch, and a precision **MP2264** clutch for the most control. Master Power Screwdrivers and Nutrunners are rated in terms of 'free speed' (the RPM of the drive spindle with no load at recommended air pressure and the throttle wide open). A calibrated torque wrench can be used to check torque on the job. Proper tool speed should be selected so that stall torque is greater than, or at least equal to, the torque required for




Screwdrivers & Nutrunners



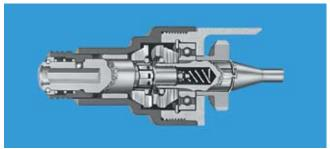


Master Power fastening tools are available with Direct Drive or a choice of clutches: positive, adjustable, or Versa™, or PrecisionMaster™ (see page 35).


With a broad selection of clutches and motors, the Master Power line of tools covers a wide range of torque at several speeds. Coupled with rugged construction and integral drivers, these tools are suitable for an indefinite number of applications.




Direct drive or "Stall Drive" rotates the fastener until resistance overcomes motor power and motor stalls. Torque is set by adjusting air pressure.



Positive Clutch is a good general purpose clutch for soft draw applications in wood and aluminum. Torque output is determined by the force applied by the operator.



Adjustable clutch offers torque range control independent of operator pressure. When pre-set torque is reached, the clutch slips. Torque output is determined by adjusting the spring force.



Versa Clutch allows the operator to externally adjust the engagement of the clutch plates providing a full range of torque (5-140 ln. Lbs. - .56-15.8 Nm) "if ever there was an all-purpose screwdriver for all trades, this is it." When torque is reached, the operator can push and re-engage the clutch jaws to obtain more torque.

24

Screwdrivers & Nutrunners

Before Ordering



Size and Type of Screw, Nut, or Bolt – When ordering Master Power screwdrivers and nutrunners, you must first know the size and type of fasteners to be used. This determines the proper bit or socket for the job. When ordering a screwdriver, the type of screw head and diameter of the screw should always be specified.

Kind of Fastening Job – The kind of clutch best suited to a particular job depends upon the resistance characteristics on the screw or bolt. The six most common types of assembly jobs are described in the table below. The table evaluates the performance of the clutches available for each kind of job.

CLUTCH SELECTION GUIDE Typical Screwdriving Jobs	Excellent	Good	Fair	Poor
Turns easily until screw head or nut seats against a solid stop. Resistance builds up rapidly.	Auto Shut Off	Versa Clutch Adjustable	Positive	Direct Drive
Turns easily until screw head or nut seats, then resistance builds up gradually through one or more turns as resilient material is compressed.	Adjustable Auto Shut Off	Versa Clutch Positive	Direct Drive	
Increasingly heavy resistance through entire travel until screw head seats. Then either (A) gradual or (B) sudden final buildup of resistance.	Versa Clutch Positive	Adjustable Direct Drive		Auto Shut Off
Resistance increases rapidly, eases slightly, then builds rapidly when screw head seats.	Versa Clutch	Adjustable	Positive Auto Shut Off	Direct Drive
Starts with heavy resistance that lasts through entire travel until screw or nut seats. Then either (A) gradual or (B) sudden further buildup of resistance.	Versa Clutch	Adjustable Direct Drive	Positive	Auto Shut Off
Starts with small resistance that steadily increases through entire travel with additional resistance as screw head seats.	Positive Versa Clutch Direct Drive			Adjustable Auto Shut Off



Direct Drive Screwdrivers

- Torque Range Up to 120 In. Lbs Up to 13 Nm
- Reversible
- 1/4" Hex Quick Change
- Balanced design offers easy handling and control to reduce operator fatigue
- High parts interchangeability
- Side to center 13/16" (20.64 mm)

MP2454



	Free						Wood Thread		Sheet	Length		Weight		Air
Model Number	Speed	Hard	Slam	Soft	Pull					Lei	Lengui		igiit	Consumption
	RPM	In.Lbs.	Nm	In.Lbs.	Nm	(in oak)	Screws		Screws	in.	mm	lbs.	kg	CFM
MP2452	2800	65	7.2	30	3.3	#8	#8	#10	#10	6.6	168	2.2	.99	22
MP2453	1800	75	8.3	55	6.1	#12	1/4"	1/4"	1/4"	5.6	168	2.2	.99	22
MP2454	1100	120	13.6	85	9.4	#14	1/4"	5/16"	5/16"	7.5	190	2.6	1.2	22

26

Use 1/4" (6.4 mm) I.D. hose All tools performance rated @ 90psi (620 kPa) air pressure.

Standard Equipment: Owners Manual Parts Sheet

Optional Accessories: 60538 Master Guard oil (4 oz.) 60539 Master Guard oil (1 qt.) 63593 8' Hose Whip 1/4" I.D. 22034 Hose Line Oiler





Positive Clutch Screwdrivers

- Torque Range Up to 140 In. Lbs Up to 15 Nm
- Reversible
- 1/4" Hex Quick Change
- Balanced design offers easy handling and control to reduce operator fatigue
- High parts interchangeability
- Side to center 13/16" (20.64 mm)



	Free				Wood Thread			Sheet	Length		Weight		Air	
Model Number	Speed	Hard	Slam	Soft	Pull	Screws	Cutting		Metal			Weight		Consumption
	RPM	In.Lbs.	Nm	In.Lbs.	Nm	(in oak)	Screws		Screws	in.	mm	lbs.	kg	CFM
MP2464	2800	75	8.5	30	3.4	#8	_	#10	#10	6.6	168	2.5	1.1	22
MP2465	1800	100	11	45	5.1	#8	1/2"	3/4"	1/4"	6.6	168	2.5	1.1	22
MP2465SR	1800	120	13.6	54	6.1	#14	1/2"	3/4"	1/4"	6.6	168	2.5	1.1	22
MP2466	1100	140	15.9	85	9.6	#14	1/4"	5/16"	5/16"	8.1	205	3.1	1.4	22

General: Air Inlet 1/4" NPT Use 1/4" (6.4 mm) I.D. hose All tools performance rated @ 90psi (620 kPa) Standard Equipment: Parts Sheet

Optional Accessories: 60538 Master Guard oil (4 oz.) 60539 Master Guard oil (1 qt.) 63593 8' Hose Whip 1/4" I.D. 22034 Hose Line Oiler



Adjustable Clutch Screwdrivers

- Torque Range 12 - 140 In. Lbs 1.4 - 15 Nm
- Reversible
- 1/4" Hex Quick Change
- Balanced design offers easy handling and control to reduce operator fatigue
- High parts interchangeability
- Side to center 13/16" (20.64 mm)





	Free		Torque			Screw Size		Length		Weight		Air Consumption	
Model Number	Speed	Hard Slam		Soft Pull									
rtambor	RPM	In.Lbs.	Nm	In.Lbs.	Nm	in.	mm	in.	mm	lbs.	kg	CFM	
Pistol Grip													
MP2476	2800	20-75	2.3-8.5	12-30	1.4-3.4	#10	5	8.5	216	2.9	1.3	22	
MP2477	1800	37-100	4.2-11	30-45	3.4-5.1	#10	6	7.8	197	2.6	1.2	22	
MP2478	1100	20-140	2.3-15	17-85	1.9-9.6	1/4"	7	9.1	232	3.4	1.5	22	
Inline													
MP2474	1800	37-100	4.2-11	30-45	3.4-5.1	#10	6	10.1	257	2.8	1.3	22	

General:

Air Inlet 1/4" NPT Use 1/4" (6.4 mm) I.D. hose All tools performance rated @ 90psi (620 kPa) Standard Equipment:

Suspension bail (lever style only) Clutch adjustment wrenches Owners Manual Parts Sheet Standard Clutch Spring MP2476 MP2478, MP2474 9111500 8620800

Optional Accessories:

60538 Master Guard oil (4 oz.) 60539 Master Guard oil (1 qt.) 63593 8' Hose Whip 1/4" I.D. 22034 Hose Line Oiler

28





Versa Clutch™ **Screwdrivers**

- Torque Range 5 - 140 In. Lbs .6 - 15 Nm
- Reversible
- 1/4" Hex Quick Change
- Balanced design offers easy handling and control to reduce operator fatigue
- High parts interchangeability
- Side to center 13/16" (20.64 mm)



MP2433

	Free	• • • • • • • • • • • • • • • • • • • •		que		Wood Thre	Thread	d	Sheet	Length		Weight		Air
Model Number	Speed	Hard	Slam	Soft	Pull	Screws	Cutting	Machine Screws	Metal	Lengui		Weight		Consumption
Number	RPM	In.Lbs.	Nm	In.Lbs.	Nm	(in oak)	Screws	Screws	in.	mm	lbs.	kg	CFM	
Pistol Grip														
MP2436	1800	17-100	1.9-11	5-45	.6-5.1	#12	1/4"	#10	1/4"	7.6	194	2.6	1.20	22
MP2437	1100	5-140	.6-15	5-85	.6-10	#14	1/4"	1/4"	5/16"	8.4	213	3.0	1.40	22
Inline														
MP2433	1800	17-100	1.9-11	5-45	.6-5.1	#12	1/4"	#10	1/4"	10.2	257	2.9	1.32	22

General: Air Inlet 1/4" NPT Use 1/4" (6.4 mm) I.D. hose All tools performance rated @ 90psi (620 kPa) Standard Equipment: Owners Manual Parts Sheet Suspension Bail

Optional Accessories: 60538 Master Guard oil (4 oz.) 60539 Master Guard oil (1 qt.) 63593 8' Hose Whip 1/4" I.D. 22034 Hose Line Oiler



MP2260 Series

- High power to weight ratio
- Speed of a screwdriver, power of an impact
- Ideal for soft joint applications
- 4 built-in speed control regulator positions for varying torque output
- Smooth and efficient impact mechanism creates no torque reaction
- Compact clutch design
- 100% ball bearing design
- Reversible
- Detachable belt clip (MP2264, MP2265)



MP Master Power

MP2264

Model	Drive	Torque Range		Free Speed Blows		Bolt Capacity		Weight		Air Consumption
Number	In.	Ft.Lbs.	Nm	RPM	Per Minute	in.	mm	lbs.	kg	CFM
Pistol										
MP2264	1/4 QC	10-65	13.5-102	10,000	1700	1/2"	10	2.2	1	20
MP2265	3/8 SQ*	10-55	13.5-75	10,000	1400	1/2"	10	2.2	1	20
Inline										
MP2266	1/4 QC	10-65	14.0-88	9,500	1700	1/2"	10	2.2	1	20

General:

Air Inlet 1/4" NPT Use 1/4" (6.4 mm) I.D. hose All tools performance rated @ 90psi (620 kPa) air pressure. Standard Equipment: Owners Manual Parts Sheet Optional Accessories: 60538 Master Guard oil (4 oz.)

60538 Master Guard oil (4 oz.) 60539 Master Guard oil (1 qt.) 22034 Hose Line Oiler 70497000 Flow Regulator

88007045 Trigger Assembly Kit, MP2264, MP2265



MP2271

- Reversible
- Full power forward and reverse
- Unique butterfly throttle
- 4 built-in speed control regulator positions for varying torque output





MP2276

- Lightweight yet durable composite housing
- Ergonomic grip for improved operator comfort
- Built-in power regulator with four settings
- Reversible

Model	Drive	Torque	Range	Free Speed	Blows	Bolt Ca	apacity	We	ight	Air Consumption
Number	ln.	Ft.Lbs.	Nm	RPM	Per Minute	in.	mm	lbs.	kg	CFM
Inline										
MP2271	1/4 QC	40-50	54-68	10,500	900	3/8"	9.5	2.2	1.0	22
Pistol										
MP2276	3/8 SQ	70-90	95-122	7,500	1100	1/2"	12	3.1	1.4	35

General: Air Inlet 1/4" NPT Use 1/4" (6.4 mm) I.D. hose All tools performance rated @ 90psi (620 kPa)

air pressure.

Standard Equipment: Owners Manual Parts Sheet

Optional Accessories: 60538 Master Guard oil (4 oz.) 60539 Master Guard oil (1 qt.) 22034 Hose Line Oiler 70497000 Flow Regulator

88007045 Trigger Assembly Kit, MP2264, MP2265



MP2290 Series

- Twin hammer anvil for reduced vibration
- High power to weight ratio
- Built in power regulator with four settings
- 100% ball bearing motor design
- Full power forward and reverse
- Smooth and efficient impact mechanism
- Compact clutch design
- Reversible







Model	Drive	Torque Range		Free Speed	Blows	Bolt Capacity		Weight		Air Consumption
Number	ln.	Ft.Lbs.	Nm	RPM	Per Minute	in.	mm	lbs.	kg	CFM
MP2294	1/2 (ring ret.)	37-370	50-502	6,500	1400	3/4"	20	5.3	2.4	40
MP2295	1/2 (pin ret.)	37-370	50-502	6,500	1400	3/4"	20	5.3	2.4	40

General:

Air Inlet 1/4" NPT Use 1/4" (6.4 mm) I.D. hose All tools performance rated @ 90psi (620 kPa) Standard Equipment: Owners Manual Parts Sheet **Optional Accessories:** 60538 Master Guard oil (4 oz.) 60539 Master Guard oil (1 qt.) 63593 8' Hose whip 22034 Hose line oiler

Notes



Master Power grinding tools... Efficiency plus durability for every finishing job.

Handleability

Lock-Off Lever Throttle – a feature designed for operator comfort and protection which requires the operator to make two deliberate movements before operating the tool. **Quiet Operation** – designed to limit tool noise within acceptable industry standards.

Durability

All Ball and Roller Bearing Construction – Precision ball and roller bearings, used at vital wear points provide reduced friction, smooth, quiet operation, and extended tool life.

Rugged Construction – each tool housing is built to withstand abusive use and provide years of maintenance-free service.

Adaptability

Versatility – Master Power Air Abrasive Tools are available in a variety of styles, designs and configurations wide enough to handle virtually any application . . . from die grinders to right angle sanders to vertical grinders to belt sanders to buffers. Many of these tools can be converted from one use to another . . . from grinder to sander, etc. . . . with available accessories.











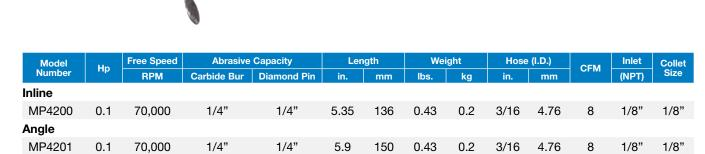
MP4200 & MP4201

- Ideal for precision deburring, blending and smoothing applications
- Lightweight, ergonomically designed and vibration free
- Rear exhaust directs air away from work
- Standard with 5' air hose and 1' overhose
- Ideal for tight spots
- Slim comfortable design with ergonomic grip for operator comfort

MP4201

■ Double bearings for increased durability on MP4200 inline





General: Air Inlet 1/4" NPT. Use 1/4" (6.4 mm) I.D. hose. All tools performance rated @ 90psi (620 kPa) air pressure. Optional:

MP4200 - 70617600 collet kit (5 pcs.) MP4201 - 70618800 collet kit (5 pcs.)



MP4424 & MP4430 Die Grinders

- Ideal for general purpose applications such as porting, light weld grinding, polishing, and breaking up sharp edges.
- Ergonomic grip for operator comfort
- Built-in power regulator
- 360° air inlet swivel





- Rugged all steel housing is ideal for rapid metal removal
- Trim ergonomic design enables excellent control
- Front exhaust
- 1/4" capacity collet 200 Series





Model	аН	Free Speed	Mounted	Carbide	Len	gth	Wei	ght	Hose	(I.D.)	CFM	Inlet	Collet
Number	ПР	RPM	Wheels	Bur	in.	mm	lbs.	kg	in.	mm	CFIVI	NPT	Size
MP4424	.3	20,000	1"	1/2"	6 3/8	160	1.25	.55	3/8	10	18	1/4"	1/4"
MP4430	.3	23,000	1"	1/2"	6	153	.875	.41	3/8	10	17	1/4"	1/4"
MP4458	.5	25,000	1 1/2"	1"	6 1/16	154	1.3	.60	3/8	10	23	1/4"	1/4"

General: Air Inlet 1/4" NPT. Use 1/4" (6.4 mm) I.D. hose. All tools performance rated @ 90psi (620 kPa) air pressure.

Optional: MP4424 & MP4430: 70619500 3/16" collet; 70610500 1/4" collet; 70610600 6 mm collet; MP4424: 543944 – 16oz. angle head grease.

36



MP4452 & MP4472 Die Grinders

- Ideal for jobs requiring fast material removal
- Ergonomic grip for operator comfort
- Built-in power regulator
- Rear exhaust directs air away from work
- Heavy-duty grinders with heavy-duty collets







- Nominal Motor Power: .7 Hp / .5 kw
- 13,500 RPM
- Type 1 Cut-off and Type 27 Depressed Center Wheels
- Spiral beveled gears, cut and hardened, delivers maximum power
- Compact all steel housing assures outstanding durability
- Floating, self centering rotor for smooth operation
- Safety lock-off throttle
- Full feathering throttle

Model	Нр	Free Speed	Mounted	Carbide	Len	gth	Wei	ght	Hose	e I.D.	СЕМ	Inlet	Collet
Number	пр	RPM	Wheel	Bur	in.	mm	lbs.	kg	in.	mm	CFIVI	NPT	Size
Die Grinder	s												
MP4452	.5	22,000	1 1/2"	1"	6 3/4	171	1.5	.65	3/8	10	20	1/4"	1/4"
MP4472	.7	21,000	1 1/2"	1"	7	178	1.5	.65	3/8	10	28	1/4"	1/4"

Model	Exhaust	Free Speed	Ηр	Wheel	Spindle	Length	Head	Height	Len	gth	Net Wt.	w/Guard	Spindle
Number	Exilaust	RPM	пр	Capacity	in.	mm	in.	mm	in.	mm	lbs.	kg	Thread
Type 1 Cut-of	f Wheel												
MP4552	Rear	13,500	.7	4"	.65	17	2.3	58	10.8	274	3.2	1.4	3/8"-24
MP4553	Front	13,500	.7	4"	.65	17	2.3	58	10.8	274	3.2	1.4	3/8"-24
Type 27 Depre	essed Cen	ter Wheel											
MP4542	Rear	13,500	.7	4"	.65	17	2.3	58	10.8	274	3.8	1.7	3/8"-24

General:

Air Inlet 1/4" NPT Use 1/4" (6.4 mm) I.D. hose All tools performance rated @ 90psi (620 kPa) air pressure. Standard Equipment: Owners Manual Parts Sheet Wheel Wrench

Optional Equipment: MP4452, MP4472: 70619600 - 3/8" collet assembly (nut. collet. collet body) 70619700 – 3/8" collet body; 70613100 – 1/4" collet

Cutting & Percussion Tools





MP5187 Lightweight Needle Scaler

- 4200 Blows per minute
- Compact design for work in close quarters
- Almost half the weight of standard models with similar BPM
- Precision heat treated needles for maximum performance



Model	Throttle	Blows Per Minute	Bore		Stroke		Side to	Center	Len	gth	We	ight
Number	Handle		in.	mm	in.	mm	in.	mm	in.	mm	lbs.	kg
Scaling Hammers												
MP5173	Lever	4600	1	25	1.1	29	.78	20	9.4	238	3.7	1.6
MP5174	Push	4600	1	25	1.1	29	.78	20	10.6	270	4.0	1.8
Needle Sca	aler											
MP5187	Lever	4200	.79	20	.59	15	-	_	8.9	225	2.5	1.1

General:

Air Inlet 1/4" NPT Use 1/4" (9.6 mm) I.D. hose All tools performance rated @ 90psi (620 kPa) air pressure. Standard Equipment:

MP5187: 12 needles, 1/8" (3mm) dia., 5" (125mm) long Owners manual Parts sheet Optional Equipment:

MP5187: 8913300: 3mmx7" carbon steel flat tip needles 80074300: 3mmx7" chisel tip needles 71010300: (12) 3mmX5" with 3mm needle holder Refer to page 42 for information on chisels.

MP5195 Long Reach Scaler

- 2200 Blows per minute
- For rugged scaling applications
- Long reach scaler design for quick and easy stripping of dirt, grease, paint, glue, resins, floor coverings and tiles
- Full Range of chisel blades



I uli hange of chisel blades	
144	

Model Number	Blows per Minute	Piston Diameter		Piston Stroke		Length		Weight	
Model Number		in.	mm	in.	mm	in.	mm	lbs.	kg
MP5195	2200	1.1	29	1.5	39	60.0	1524	11.5	5.2

Air Inlet 1/4" NPT for MP5195 Model Use 1/4" (9.6 mm) I.D. hose All tools performance rated @ 90psi (620 kPa) air pressure. Standard Equipment: 51741 4" 5/8 hex chisel Owners manual Parts list **Optional Accessories:**

51741 4" chisel, 5/8 hex 2" chisel, 5/8 hex 51742

51743 8" scraper w/replaceable blade 51744 12" scraper w/replaceable blade 2" alum. bronze non-spark pack 8" replacement blade for 51743 8" scraper 12" replacement blade for 51744 12" scraper 51745 51746 4" non-spark chisel

Accessories

Model Number	Description
MP5173, MF	P5174
51710	Needle scaler attachment with 1 set of 19-3 mm round needles
Needle scale	er sets for 51710 attachment (above)
51700	1 set of 19-3 mm round needles
51712	5 sets of 19-3 mm x 7", flat tip needles
51713	5 sets of 19-3 mm x 7", chisel tip needles
51714	5 sets of 19-3 mm x 7 in., pointed tip needles
Non-sparkin	g naval bronze needle scalers for MP5195
51737	5 sets of 19-3 mm x 7", flat tip
51738	5 sets of 28-3 mm x 7", flat tip

Number		in.	mm	. 5 5
	ing Scaling Hamm MP5174, 1/2" dian			dels
718479	Chisel Blank	7.5	190.5	5/8"
718480	Angle Chisel	7.5	190.5	1 3/8"
718481	Flat Chisel	7.5	190.5	1 3/8"
718482	Flat Chisel	8	203.2	3/4"
	•			

Length





MP5160 Series

- 3,000 4,000 blows per minute
- Rated for continuous production use
- Precision feathering throttle for positive bit control
- 360° exhaust deflector. No blow back of chips, air, dust
- Patented interlock quick-change spring holds bits securely, permits easy, quick bit changes
- Replaceable steel nose bushing saves on cost of replacing complete barrel (MP5164 and MP5168)
- Side to center 13/32" (27.8mm)



COOPER PowerTools



Model Number	Blows Per Minute	Bore		Stroke		Length		Weight	
		in.	mm	in.	mm	in.	mm	lbs.	kg
MP5161	4000	.75	19	1.9	49	7.0	178	3.4	1.5
MP5164	3000	.75	19	2.7	68	8.1	206	4.0	1.8
MP5168	3000	.75	19	2.7	68	8.1	206	9.0	4.1

General:


Air Inlet 1/4" NPT Use 1/4" (6.4 mm) I.D. hose All tools performance rated @ 90psi (620 kPa) air pressure.

Standard Equipment: Models MP5161 & MP5164 5861600 Quick change spring Owners manual Parts sheet

Model MP5168 Chisel Kit: MP5164 Power Chisel 5861600 Quick change spring 9253900 Undercoat scraper 9253500 Sheet metal cutter 9254000 Tapered punch 9254500 9" Flat Chisel 9254600 Chisel blank Owners manual Parts sheet

Madel Number	Description	Le	ngth	Point	Size
Model Number	Description	in.	mm	in.	mm
Rotating Chise	el Bits for MP5161, M	P5164 &	MP5163		
Standard .401'	' (70.79mm) diameter	shank			
9253500	Sheet Metal Cutter	6.0	152	3/4	19
9253600	Panel Cutter	6.0	152	5/8	16
9253900	Undercoat Scraper	7.5	191	1 5/32	29
9254000	Tapered Punch	6.0	152	1/8 Dia.	3.2
9254200	Spot Weld Breaker	7.0	178	1 5/16	33
9254300	Nut & Bolt Cutter	4.5	114	3/4	19
9254500	Nut & Bolt Cutter	9.0	203	3/4	19
9254600	Chisel Blank	6.0	152	1/2	13
80103100	2" Non Spark	7.5	190.5	2	50.8
	Bits for MP5161, MF ' (70.79mm) diameter		MP5168		
51653†	Panel Cutter	6.0	152	3/4	19
51654†	Ripper	6.5	165	5/8	16
51656†	Panel Cutter	7.0	178	15/16	24
51657†	Taper Punch	7.0	178	1/8 Dia.	3.2

[†] Quotation required.



9253500, (51656)

9253600, (51654)

9253900

9254000, (51657)

ACCESSORIES

Collets



David November	0-11-4-01	Capa	city
Part Number	Collet Size	Min.	Max.
Series 200 Collets			
70497700	1/8"	3/32"	1/8"
70497800	1/4"	7/32"	1/4"
70497900	3/16"	5/32"	3/16"
70498000	7/32"	3/16"	7/32"
70498400	5/16"	9/32"	5/16"
70498600	3/8"	11/32"	3/8"
Series 300 Collets			
70498100	1/8"	3/32"	1/8"
70498200	1/4"	7/32"	1/4"
70498300	3/16"	5/32"	3/16"



Jacobs® Chucks

	Model Numbe	r	Thread	Congoity	Description
Chuck Only	Key Only	Chuck & Key	Size	Capacity	Description
_	-	_	-	-	No Chuck
_	770501	90013500	3/8"-24	1/4"	1 BA
9112301	770501	-	3/8"-24	1/4" Heavy Duty	7 BA
70194901	613301	14502	3/8"-24	3/8"	41 BA
80046800	479401	-	3/8"-24	1/2"	33 BA
80110000	80110100	-	3/8"-24	1/2"	Multi-Craft®

Air Hoses

Part Number	Description
63594	3/8"x3/8"x8' Rubber Hose
63596	1/4"x1/4"x8' Braided Hose, non swivel
70488400	1/4"x1/4"x8' Braided Hose, swivel ends





Grease



513156 16 oz. can

543944

16 oz. can for MP4424



Master Guard Air Oil







60539 1 quart

comply with ANSI B7.1

It is the user's responsibility to refer and

The Total Solution

The total solution from Cooper Power Tools includes not only a complete line of quality industrial tools and accessories but also a professional engineering and product support staff to help customize each tool to specific application requirements. All are as close as a telephone or e-mail.

Cooper Power Tools maintains company-owned Service Centers in strategic locations throughout the world, staffed with professional tool repair technicians who use genuine Cooper Power Tools parts and who are outfitted with the very latest in testing, calibration and inspection equipment. Each tool that is returned

to a customer from one of our Service
Centers carries with it a warranty that
is Cooper Power Tools' assurance
that it will perform just like it did
when it was purchased new.

Our support personnel are fully capable of helping to diagnose problems and promptly recommend solutions.

Our complete line of tools are carefully designed and built from the finest materials available in order to provide years of trouble free service. But, as with any piece of equipment, service problems can occur. All tools are designed to be easy to service ... that is, of course, with properly trained personnnel.


To facilitate quick repairs, and limit downtime ...

Cooper Power Tools conducts training seminars covering all aspects of every tool we make.



Introductory training seminars are designed to fully acquaint students with the entire line of tools and their fundamental operation. Advanced training seminars, which are often tailored to individual needs, are designed to hone the skills of the experienced student. Hands-on experience, with an emphasis on trouble-shooting and repairing, are the focus of this training.

Service literature, product information, brand catalogs and FAQs are also available around the clock on the Web. Just access **www.cooperpowertools.com** for the latest information available about any of our products and services.













mm	Dec.	in.	mm	Dec.	in.	mm	Dec.	in.	mm	Dec.	in.	mm	Dec.	in.m
0.100	.0039		5.159	.2031	13/64	10.200	.4016		15.300	.6024		20.300	.7992	
0.200	.0079		5.200	.2047		10.300	.4055		15.400	.6063		20.400	.8031	
0.300	.0118		5.300	.2087		10.319	.4063	13/32	15.478	.6094	39/64	20.500	.8071	
0.397	.0156	1/64	5.400	.2126		10.400	.4094		15.500	.6102		20.600	.8110	
0.400	.0157		5.500	.2165		10.500	.4134		15.600	.6142		20.638	.8125	13/16
0.500	.0197		5.556	.2188	7/32	10.600	.4173		15.700	.6181		20.700	.8150	
0.600	.0236		5.600	.2205		10.700	.4219		15.800	.6220		20.800	.8189	
0.700	.0276		5.700	.2244		10.716	.4219	27/64	15.875	.6250	5/8	20.900	.8228	
0.794	.0313	1/32	5.800	.2283		10.800	.4252		15.900	.6250		21.000	.8268	50/04
0.800	.0315		5.900	.2323	45/04	10.900	.4291		16.000	.6299		21.034	.8182	53/64
0.900 1.000	.0354 .0394		5.953	.2344 .2362	15/64	11.000	.4331		16.100 16.200	.6339 .6378		21.100	.8307	
1.100	.0394		6.000 6.100	.2302		11.100 11.113	.4370 .4375	7/16	16.272	.6406	41/64	21.200 21.200	.8307 .8346	
1.191	.0469	3/64	6.200	.2441		11.200	.4409	7/10	16.300	.6417	41/04	21.200	.8386	
1.200	.0409	3/04	6.300	.2480		11.300	.4449		16.400	.6457		21.400	.8425	
1.300	.0512		6.350	.2500	1/4	11.400	.4488		16.500	.6496		21.431	.8438	27/32
1.400	.0551		6.400	.2520	1/4	11.500	.4528		16.600	.6535		21.500	.8465	21/32
1.500	.0591		6.500	.2559		11.509	.4531	29/64	16.669	.6563	21/32	21.600	.8504	
1.588	.0625	1/16	6.600	.2598		11.600	.4567	20,0.	16.700	.6575	21,02	21.700	.8543	
1.600	.0630	., , •	6.700	.2638		11.700	.4606		16.800	.6614		21.800	.8583	
1.700	.0669		6.747	.2656	17/64	11.800	.4646		16.900	.6654		21.828	.8594	55/94
1.800	.0709		6.800	.2677		11.900	.4685		17.000	.6693		21.900	.8622	
1.900	.0748		6.900	.2717		11.906	.4688	15/32	17.066	.6719	43/64	22.000	.8661	
1.984	.0781	5/64	7.000	.2756		12.000	.4724		17.100	.6732		22.100	.8701	
2.000	.0878		7.100	.2795		12.100	.4764		17.200	.6772		22.200	.8740	
2.100	.0827		7.144	.2813	9/32	12.200	.4803		17.300	.6811		22.225	.8750	7/8
2.200	.0866		7.200	.2835		12.300	.4843		17.400	.6850		22.300	.8780	
2.300	.0906		7.300	.2874		12.303	.4844	31/64	17.463	.6875	11/16	22.400	.8819	
2.381	.0938	3/32	7.400	.2913		12.400	.4882		17.500	.6890		22.500	.8858	
2.400	.0945		7.500	.2953		12.500	.4921		17.600	.6929		22.600	.8898	
2.500	.0984		7.541	.2969	19/64	12.600	.4961		17.700	.6968		22.622	.8906	57/64
2.600	.1024		7.600	.2992		12.700	.5000	1/2	17.800	.7008		22.700	.8937	
2.700	.1063		7.700	.3031		12.800	.5039		17.859	.7031	45/64	22.800	.8976	
2.778	.1094	7/64	7.800	.3071		12.900	.5079		17.900	.7047		22.900	.9016	
2.800	.1102		7.900	.3110		13.000	.5118		18.000	.7087		23.000	.9055	
2.900	.1142		7.938	.3125	5/16	13.097	.5156	33/64	18.100	.7126		23.019	.9063	29/32
3.000	.1181		8.000	.3150		13.100	.5157		18.200	.7165		23.100	.9094	
3.100	.1220	4.00	8.100	.3189		13.200	.5197		18.256	.7188	23/32	23.200	.9134	
3.175	.1250	1/8	8.200	.3228		13.300	.5236		18.300	.7205		23.300	.9173	
3.200	.1260		8.300	.3268	04/04	13.400	.5276	47/00	18.400	.7244		23.400	.9213	F0/04
3.300 3.400	.1299 .1339		8.334 8.400	. 3281 .3307	21/64	13.494 13.500	.5313 .5315	17/32	18.500 18.600	.7283 .7323		23.416	.9219	59/64
3.500	.1378		8.500	.3346		13.600	.5354		18.653	.7344	47/64	23.500 23.600	.9252 .9291	
3.572	.1406	9/64	8.600	.3386		13.700	.5394		18.700	.7362	41/04	23.700	.9331	
3.600	.1417	3/04	8.700	.3425		13.800	.5433		18.800	.7402		23.800	.9370	
3.700	.1457		8.731	.3438	11/32	13.891	.5469	35/64	18.900	.7441		23.900	.9409	
3.800	.1496		8.800	.3465	,	13.900	.5472		19.000	.7480		24.000	.9449	
3.900	.1535		8.900	.3504		14.000	.5512		19.050	.7500	3/4	24.100	.9488	
3.969	.1563	5/32	9.000	.3543		14.100	.5551		19.100	.7520		24.200	.9528	
4.000	.1575		9.100	.3583		14.200	.5591		19.200	.7559		24.209	.9531	61/64
4.100	.1624		9.128	.3594	23/64	14.288	.5625	9/16	19.300	.7598		24.300	.9567	
4.200	.1654		9.200	.3622		14.300	.5630		19.400	.7638		24.400	.9606	
4.300	.1693		9.300	.3661		14.400	.5669		19.447	.7656	49/64	24.500	.9646	
4.366	.1719	11/64	9.400	.3701		14.500	.5709		19.500	.7677		24.600	.9685	
4.400	.732		9.500	.3740		14.600	.5748		19.600	.7717		24.606	.9688	31/32
4.500	.1772		9.525	.3750	3/8	14.684	.5781	37/64	19.700	.7756		24.700	.9724	
4.600	.1811		9.600	.3780		14.700	.5787		19.800	.7795		24.800	.9764	
4.700	.1850		9.700	.3819		14.800	.5827		19.844	.7813	25/32	24.900	.9803	
4.763	.1875	3/16	9.800	.3858		14.900	.5866		19.900	.7835		25.000	.9843	
4.800	.1890		9.900	.3898		15.000	.5906		20.000	.7874		25.003	.9844	63/64
4.900	.1929		9.922	.3902	25/64	15.081	.5938	19/32	20.100	.7913		25.100	.9882	
5.000	.1969		10.000	.3937		15.100	.5945		20.200	.7953		25.200	.9921	
5.100	.2008		10.100	.3976		15.200	.5984		20.241	.7969	51/64	25.300	.9961	1
5.100	.2008		10.100	.3976		15.200	.5984		20.241	.7969	51/64	25.300 25.400	.9961 1.000	



	Torque Conversion – In. Lbs. (Nm)						
ln.	Nm	In.	Nm	ln.	Nm		
5	0.6	50	5.7	140	15.8		
10	1.1	60	6.8	150	17.0		
15	1.7	70	7.9	160	18.1		
20	2.3	80	9.0	170	19.2		
25	2.8	90	10.2	180	20.3		
30	3.4	100	11.3	190	21.5		
35	4.0	110	12.4	200	22.6		
40	4.5	120	13.6				
45	5.1	130	14.7				

	Torque Conversion – Ft. Lbs. (Nm)							
Ft. Lbs.	Nm	Ft. Lbs.	Nm	Ft. Lbs.	Nm			
1	1.36	43	58.3	85	115.3			
2	2.7	44	60.0	86	117.0			
3	4.1	45	61.0	87	118.0			
4	5.4	46	62.4	88	119.3			
5	6.8	47	63.7	89	121.0			
6	8.1	48	65.1	90	122.0			
7	9.5	49	66.4	91	123.4			
8	10.9	50	67.8	92	125.0			
9	12.2	51	69.2	93	126.1			
10	13.6	52	70.5	94	127.5			
11	14.9	53	71.9	95	129.0			
12	16.3	54	73.2	96	130.2			
13	17.6	55	74.6	97	131.5			
14	19.0	56	75.9	98	133.0			
15	20.3	57	77.3	99	134.2			
16	21.7	58	78.7	100	135.6			
17	23.1	59	80.0	110	149.2			
18	24.4	60	81.4	115	156.0			
19	25.8	61	82.7	120	163.0			
20	27.1	62	84.1	125	170.0			
21	28.5	63	85.4	130	176.3			
22	29.8	64	86.8	135	183.1			
23	31.2	65	88.1	140	190.0			
24	32.5	66	90.0	145	197.0			
25	33.9	67	90.9	150	203.4			
26	35.3	68	92.2	155	210.2			
27	36.6	69	93.6	160	217.0			
28	38.0	70	94.9	165	224.0			
29	39.3	71	96.3	170	231.0			
30	40.7	72	97.6	175	237.3			
31	42.0	73	99.0	180	244.1			
32	43.4	74	100.3	185	251.0			
33	44.8	75	102.0	190	258.0			
34	46.1	76	103.1	195	264.4			
35	47.5	77	104.4	200	271.2			
36	48.8	78	105.8	225	305.1			
37	50.2	79	107.1	250	339.0			
38	52.0	80	108.5	275	373.0			
39	52.9	81	110.0	300	407.0			
40	54.2	82	111.2	350	475.0			
41	55.6	83	112.6	400	542.4			
42	57.0	84	114.0					

Torque Conversion factors						
To Convert	Into	Multiply By				
Inch Pounds	Foot Pounds	0.0835				
Inch Pounds	Newton meters	0.1130				
Inch Pounds	Kg-meters	0.0115				
Inch Pounds	Kg-Cm	1.1519				
Foot Pounds	Inch Pounds	12.000				
Foot Pounds	Newton meters	1.3560				
Foot Pounds	Kg-meters	0.1382				
Foot Pounds	Kg-Cm	13.8240				
Newton Meters	Inch Pounds	8.8440				
Newton Meters	Foot Pounds	0.7370				
Newton Meters	Kg-meters	0.1020				
Newton Meters	Kg-Cm	10.2000				
Kg meters	Inch Pounds	86.8100				
Kg meters	Foot Pounds	7.2340				
Kg meters	Newton-meters	9.8040				
Kg Cm	Inch Pounds	0.8681				
Kg Cm	Foot Pounds	0.0723				
Kg Cm	Newton-meters	0.0980				

Miscellaneous Conversion Factors						
To Convert	Into	Multiply By				
Inches	Millimeters	25.4000				
Millimeters	Inches	0.0394				
Pounds	Kilograms	0.4536				
Kilograms	Pounds	2.2050				
psi	bar	0.069				
bar	psi	14.5				

Air Pressure Conversion						
PSI	kPa*	Bar**				
85	586	5.9				
90	620	6.2				
95	655	6.6				
100	690	6.9				
125	860	8.6				

<sup>Preferred: Approximate to the nearest 5 kPa.
Approximate to the nearest 0.5 Bar.</sup>

Sales & Service Centers

Note: All locations may not service all products. Please contact the nearest Sales & Service Center for the appropriate facility to handle your service requirements.

Dallas, TX

Cooper Power Tools Sales & Service Center

1470 Post & Paddock Grand Prairie, TX 75050 Tel: (972) 641-9563 Fax: (972) 641-9674

Detroit, MI

Cooper Power Tools Sales & Service Center

4121 North Atlantic Blvd. Auburn Hills, MI 48326 Tel: (248) 391-3700 Fax: (248) 391-6295

Houston, TX

Cooper Power Tools Sales & Service Center

6550 West Sam Houston Parkway North, Suite 200 Houston, TX 77041 Tel: (713) 849-2364 Fax: (713) 849-2047

Seattle, WA

Cooper Power Tools Sales & Service Center

2865 152nd Ave N.E. Redmond, WA 98052 Tel: (425) 497-0476 Fax: (425) 497-0496

Lexington, SC

Cooper Power Tools

670 Industrial Drive Lexington, SC 29072 Tel: (800) 845-5629 Tel: (803) 951-7544 Fax: (803) 358-7681

York, PA

Cooper Power Tools Sales & Service Center

York Service Center 3990 E. Market Street York, PA 17402 Tel: (717) 755-2933 Fax: (717) 757-5063

Brazil

Cooper Tools Industrial Ltda.

Av. Liberdade, 4055 Zona Industrial - Iporanga 18087-170 Sorocaba, SP Brazil Tel: (011) 55 15 238 3929 Fax: (011) 55 15 228 3260

Canada

Cooper Power Tools Sales & Service Center

5925 McLaughlin Road Mississauga, Ont. L5R 1B8 Canada

Tel: (905) 501-4785 Fax: (905) 501-4786

China

Cooper (China) Co., Ltd.

955 Sheng Li Road, Heqing Pudong, Shanghai China 201201

Tel:+86-21-28994176 Fax: + 86-21-51118446

France

Cooper Power Tools SAS Recoules Operation

Zone Industrielle BP 28 Avenue Maurice Chevalier 77831 Ozoir-la-Ferrière Cedex France Tel: (011) 33 1 64 43 22 00

Fax: (011) 33 1 64 40 17 17

Germany

Cooper Power Tools GmbH & Co. OHG

Postfach 30 D-73461 Westhausen Tel: +49 (0) 73 63/ 81-0 Fax: +49 (0) 73 63/ 81-222

Mexico

Cooper Power Tools de México S.A. de C.V.

Libramiento La Joya No. 1 Bodega No. 2 Esq. Politécnico, Barrio San José Cuautitlán, Edo de México C.P. 54870 Phone: (011) 525 5899 9510 Fax: (011) 525 5870 5012



Cooper Power Tools Is On The Web!

Cooper Power Tools provides a complete resource for power tools on-line. Our website **www.cooperpowertools.com** offers product information, service literature, brand catalogs, press releases and more. A dominant source of information, the Cooper Power Tools website is your source for application solutions on-line.





Making your job easier is our goal!

You can access service literature anytime. Choose a category such as Assembly Tools or Material Removal Tools from the main menu and then click on the brand you're looking for. You'll be on your way to any current service literature you need, whether it's

Cleco, Apex, Master Power, or any of our power tool brands.

Up-to-date product catalogs are

also available online providing

you with current information on our broad product line. Even Material Safety Data Sheets (M.S.D.S.) for Safety and Disposal Information are available on our website.





It's simple!

Our Customer Care section provides you with information such as answers to frequently asked questions or contact phone numbers and addresses for your area of the country. You can browse through the What's New information to learn how Cooper Power Tools continues to be your source for solutions.

For even faster searches, you can go direct to a brand site by simply entering the brand name. Entering **www.dotco-tools.com** takes you directly to the Dotco brand site.

What is the future of <u>www.cooperpowertools.com</u>? A dynamic site continuing to focus on your need for up-to-date information on the latest Cooper Power Tools' offerings that you can access anytime you need... twenty-four hours a day, seven days a week!

Sales & Service Centers

Note: All locations may not service all products. Please contact the nearest Sales & Service Center for the appropriate facility to handle your service requirements.

Dallas, TX
Cooper Power Tools
Sales & Service Center

1470 Post & Paddock Grand Prairie, TX 75050 Tel: (972) 641-9563 Fax: (972) 641-9674

Detroit, MI Cooper Power Tools Sales & Service Center 4121 North Atlantic Blvd.

Auburn Hills, MI 48326 Tel: (248) 391-3700 Fax: (248) 391-6295 Houston, TX Cooper Power Tools Sales & Service Center

Farkway North, Suite 200
Houston, TX 77041
Tel: (713) 849-2364
Fax: (713) 849-2047

Lexington, SC Cooper Power Tools 670 Industrial Drive

Lexington, SC 29072 Tel: (800) 845-5629 Tel: (803) 359-1200 Fax: (803) 358-7681 Seattle, WA
Cooper Power Tools
Sales & Service Center

2865 152nd Ave N.E. Redmond, WA 98052 Tel: (425) 497-0476 Fax: (425) 497-0496

York, PA Cooper Power Tools Sales & Service Center 3990 East Market Street

York, PA 17402 Tel: (717) 755-2933 Fax: (717) 757-5063 Canada
Cooper Power Tools
Sales & Service Center
5925 Mol aughlin Road

5925 McLaughlin Road Mississauga, Ont. L5R 1B8 Canada Tel: (905) 501-4785 Fax: (905) 501-4786

Cooper Power Tools

P.O. Box 1410 Lexington, SC 29071-1410 USA

Phone: 800-845-5629 803-359-1200 Fax: 803-359-0822

Cooper Power Tools 4121 North Atlantic Blvd. Auburn Hills, MI 48326

USA Phone: (248) 391-3700 Fax: (248) 391-6295

Cooper Power Tools 5925 McLaughlin Road Mississauga, Ontario Canada L5R 1B8 Phone: (905) 501-4785 Fax: (905) 501-4786 Cooper Power Tools de México S.A. de C.V.

Libramiento La Joya No. 1 Bodega No. 2 Esq. Politécnico Barrio San José Cuautitlán, Edo de México C.P. 54870 Phone: +52-55-5899-9510 Fax: +52-55-5870-5012

Cooper Tools Industrial Ltda.

Av. Liberdade, 4055 Zona Industrial - Iporanga 18087-170 Sorocaba, SP Brazil

Tel: +55-15-3238-3929 Fax: +55-15-228-3260 **Cooper Power Tools SAS**

Zone industrielle – B.P. 28 77831 Ozoir-la-Ferrière Cedex France Téléphone: +33-1-6443-2200 Téléfax: +33-1-6440-1717

Cooper Power Tools GmbH & Co. OHG

Postfach 30 D-73461 Westhausen Germany Phone: +49 (0) 73 63/ 81-0 Fax: +49 (0) 73 63/ 81-222 E-Mail:

htwe.sales@cooperindustries.com

Cooper Tools Hungária Kft.

Berkenyefa sor 7 H-9027 Györ Hungary Tel: +36-96-505 300 Fax: +36-96-505 301

Cooper (China) Co., Ltd. 955 Sheng Li Road, Heqing Pudong, Shanghai China 201201

Tel: +86-21-28994176 +86-21-28994177 Fax: + 86-21-51118446

www.cooperpowertools.com

Cooper Industries, Ltd. 600 Travis, Ste. 5800 Houston, TX 77002-1001 P: 713-209-8400 www.cooperindustries.com

